



## 10,000Lux@1m Ultra Bright

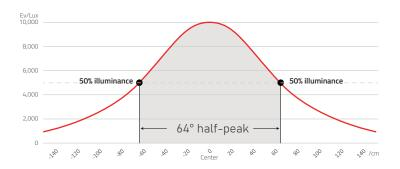
300W, 2:1 size for large studios, event stage

The 300W high power panel light consists 1200pcs SMD-LEDs, and produces high illuminace of 10,000Lux @1m, 64° half-peak, applied for head light, key light, background light in large-scale studios, comference hall, etc.

#### Brightness at distance

Illuminance	10.000Lux	1.150Lux	400Lux
Distance	1 meter	3 meters	5 meters

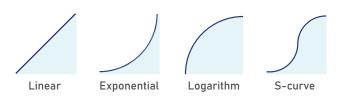
#### Effective Beam Angle





## **Dimming Curves Selection**

Precise and Smooth dimming control





#### No Fan, No Noise

300W Full Power Running

With SWIT's unique heat dissipation design, this high-power studio light utilizes passive cooling structure, can be full-power operated without the need for fans, ensuring zero noise in the studio environment.





# 2700K-6500K Continuously

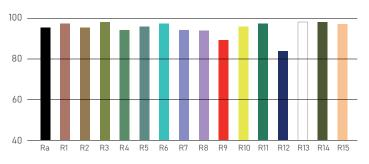
300W Output at any Color Temp

PL-S300D consists of 300W 2700K LEDs and 300W 6500K LEDs, and can be continuously adjusted between 2700K and 6500K, and output 300W power at any color temperature.



### **Accurate Color Render**

CRI 96; TLCI 99; SSI(D55) 75





#### **Power and Control**

# **SWIT**

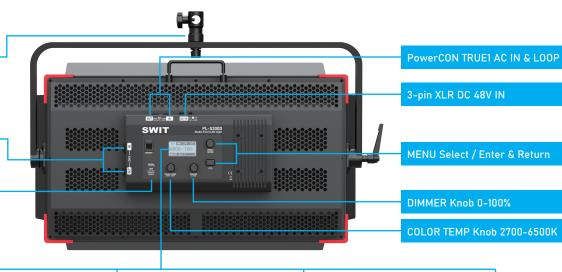


5/8" Baby Pin female and 1-1/8" Junior pin male head

5-pin DMX512 IN & OUT

5V USB-A Power OUT

Power wireless DMX receiver and support firmware update



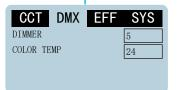
**Menu Operation** 

CCT DMX EFF SYS

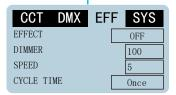
6500 K 100 %

DMX ON \$27 ℃

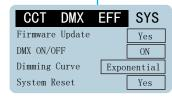
First screen, directly adjust Dimmer and Color Temp



Independent DMX addr for Dimmer/Color Temp



Light Effect Setting Lightning/Candle etc



System Setting USB firmware update



## **Optional Accessory**



40° Honeycomb Snap-on Quick Install



60° Softbox 6,000Lux@1m

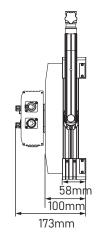


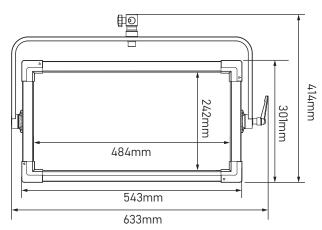
2-cup Pan/Tilt Pole-operated Yoke




# **Specifications**

Model	PL-S300D
LEDs	1200pcs SMD LEDs
Illuminance	10,000Lux @ 1m
Beam angle	64° half peak
Color Temp	2700K-6500K
Color Render	CRI 96; TLCI 99; SSI(D55) 75
DMX	5-pin DMX512 In&Out
Input Voltage	AC 100-240V, 50/60Hz, DC 48V
Power	300W
Net Weight	9.74kg incl. Barndoors







+86-25-85805753 http://www.swit.cc Email: contact@swit.cc

SWIT Electronics America, Inc

1-(408)260-8258 http://www.switusa.com Email: info@swit.us

SWIT Electronics Europe GmbH +49(0)2131 6632331 http://www.switeu.com Email: info@swit-europe.com





Facebook Page